
Safety Light Curtain TYPE 3 - SIL 2 SILCL 2 PL d Safety Light Curtain TYPE 4* - SIL 3* SILCL 3 PL e



LC3 - P280

Resolution	280 mm - access
Protected	Height 560÷1680 mm
Range	HP ÷ 30 meters
Output	2 switches - ON/OFF
Directives	2006/42/EC - 2014/30/EC - 2014/35/EC
Standards	CEI-EN 61496-1:2014 - CEI-EN 61496-2:2014
Certificate	N.0068/ETI - MAC/029-2015

Light curtain Type 3 (*) self resetting with :

- **EDM** function = External Device Monitoring

- TEST INPUT

- SRS = manual start restart after an intervention and switch on the device by choosing the option SRS The light curtain is supplied in series with a connector output M12 and with orientable support brackets (SMO)

(*) Upgrading to TYPE 4 through a control unit BOX 2/4 which implements the following functions :

- Outputs 2 switches 5A/250V (safety relays)
- EDM (External Device Monitoring)

- Led Diagnostic for failures signalling
 - Contact AUX (Ausiliary) NC normally closed

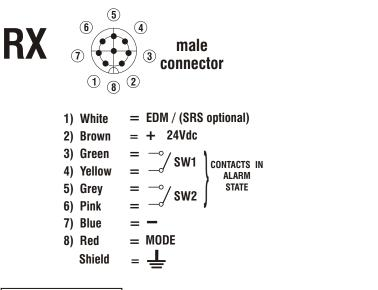
PROTECTED AREAS HEIGHT							
Product Code	Protected Height mm HP	Total Height mm H / SMO	Total Height mm H / SEA	Response time ms	Number of controlled rays		
LC3 - P280	560	685	635	12	2x2		
LC3 - P280	1120	1245	1195	14	3x3		
LC3 - P280	1680	1805	1755	16	4x4		

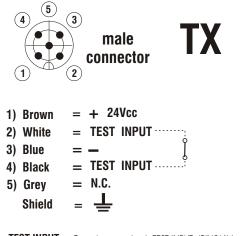


Via Pergolesi 30 - 20851 LISSONE (MB) - www.elindco.it

TECHNICAL FEATURES	LC3 - P280			
Safety Category Power Supply	TYPE 3 - SIL 2 SILCL2 PL d / TYPE 4* - SIL 3* SILCL3 PL e 24Vdc ± 10%			
Absorption TX unit Absorption RX unit	80 mA max 70 mA max			
Output	2 switches SW1 - SW2 (ON/OFF) free from potential 0,3 Acc @ 24Vdc/ac			
Output Protection	Short circuit and overcharge through self restoring fuses. After an overcharge or shortcircuit it is necessary to power off and wait some seconds before the normal working restart			
LED Signallings	<pre>TX Unit - Yellow Led = Power Supply RX Unit Green = Active Protection Red = Alarm - Yellow Led = Manual Operation Note : for more insight into the light signals see Chapter INSTALLATION - WIRING - DIAGNOSTICS of INSTRUCTION MANUAL</pre>			
Housing	Polished aluminium RAL1021			
Housing Section	22 x 36 mm			
Protection Degree	IP54 (opzional IP67 - IP69K)			
Working Temperature	0 / +55 °C			
PFHd	10^{-8} until to $< 10^{-7}$			
RX Connection TX Connection	Fully shielded cable PUR/PP - lenght 10 meters pre-wires with connector female straight M12 8 poles (non included in the supply) Fully shielded cable PUR/PP - lenght 10 meters pre-wires with connector female straight M12 5 poles (non included in the supply)			
Fixing	SMO - orientable support brackets (standard version) SEA - antivibrating elastic supports (optional)			

PIN OUT CONNECTOR M12





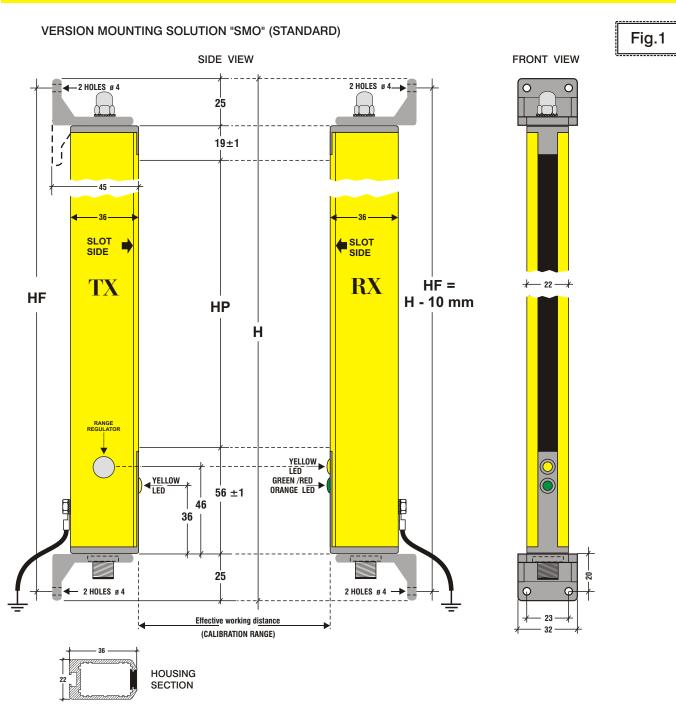
 $\begin{array}{l} \textbf{TEST INPUT} = \text{Opening contact TEST INPUT (PIN2/4) is simulated} \\ \text{the interruption of the curtain and testing the correct opening} \\ \text{of the outputs SW1 - SW2 of the receiving unit} \end{array}$



Via Pergolesi 30 - 20851 LISSONE (MB) - www.elindco.it

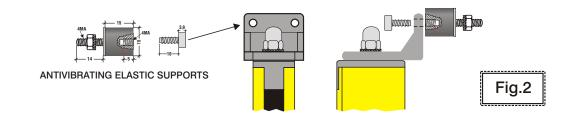
MARCH 2016

The manufacturer reserves the right to modify the products and the details of this TECHNICAL SHEET at any time without prior notification EL.IND.CO. It is not responsible for any improper of its products.



KIT - 8A (accessory)

Separately you can purchase KIT - 8A (see ACCESSORIES section) consists of a box of N° 8 antivibrating elastic supports, inclusive of the respective screws, to apply to SMO brackets (upper/lower) as shown in Fig.2.



El. Ind. co.

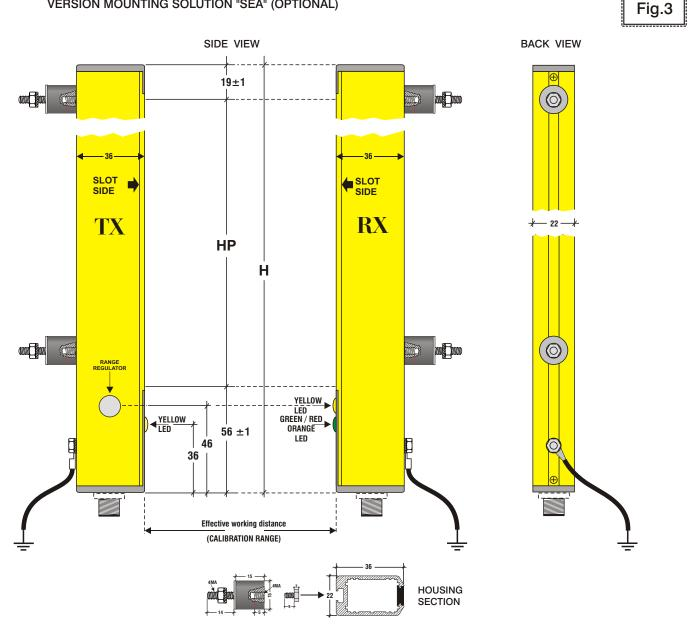
Via Pergolesi 30 - 20851 LISSONE (MB) - www.elindco.it

MARCH 2016

LC3 - P280

The manufacturer reserves the right to modify the products and the details of this TECHNICAL SHEET at any time without prior notification EL.IND.CO. It is not responsible for any improper of its products.

VERSION MOUNTING SOLUTION "SEA" (OPTIONAL)



Note :

With the SEA fixing solution, a number of anti-vibration elastic supports proportional to the total height H, are inserted at the factory in the rear rail of the light curtain, as shown in Fig.3.

The antivibrating elastic supports can slide freely in the rear guide so as to facilitate the final mounting at the desired points.

This solution allows to reduce the total dimensions while maintaining the ability to meet the mechanical vibrations.

Additional antivibrating elastic supports can be requested by the customer when ordering.



Via Pergolesi 30 - 20851 LISSONE (MB) - www.elindco.it

MARCH 2016

LC3 - P280

HOW TO ORDER

OPTIONS

SRS	Manual Restart
SEA	Antivibrating elastic supports (see Fig.3)
CB60 IP67	IP67 protection in transparent cylindric
CB60 IP69K	IP69K protection in transparent cylindric

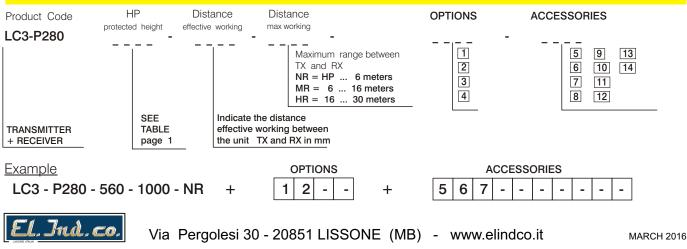
ACCESSORIES

COD 5	Fully shielded cable PUR/PP - lenght 10 meters pre-wires with connector female straight M12 5 poles (non included in the supply)				
COD 8	Fully shielded cable PUR/PP - lenght 10 meters pre-wires with connector female straight M12 8 poles (non included in the supply))				
BOX 2/4 (*)	External control unit for TYPE 4 upgrading				
BOX - MUT	External control unit for neutralization MUTING				
SPV100	Mirror column for enclosures (depending on the HP protected of the light curtain, check on the respective technical sheet SPV100 the HU of the mirror)				
SPV100 PLUS	Mirror column UNBREAKABLE for enclosures (depending on the HP protected of the light curtain, check on the respective technical sheet SPV100PLUS the HU of the mirror)				
вто	Orientable Ground Base in INOX 135x150mm to use with SPV100 - SPV100 PLUS				
COLV	Triangular column to allocate the light curtain for construction enclosures				
COLV + BTO	Triangular column to V + Orientable Ground Base in INOX 135x150mm to use with SPV100 - SPV100 PLUS				
KIT - 8A	Kit of N°. 8 antivibrating elastic supports including the respective screws to be applied to SMO brackets (upper / lower) as shown in Fig.2				

HOW TO ORDER THE OPTIONS and THE ACCESSORIES

SRS	1	COD 5	
SEA	2	COD 8	
CB60 IP67	3	BOX 2/4	
CB60 IP69K	4	BOX MUT	
	·	SPV100	
		SPV100 PLUS	
INSERT NUM		BTO	
IN ORDER		COLV	
LIGHT CURT	AIN	COLV + BTO	
		KIT - 8A	

HOW TO ORDER THE LIGHT CURTAIN



The manufacturer reserves the right to modify the products and the details of this TECHNICAL SHEET at any time without prior notification EL.IND.CO. It is not responsible for any improper of its products.